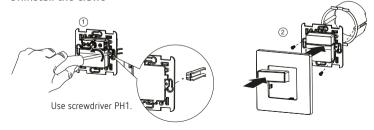
theben

theMura S180-100 UP N WH 2060653



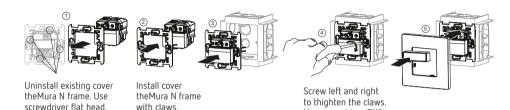
Uninstall the claws



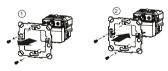
307644 11.12.2023

Cover 45A NI

9070804



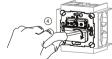
Mounting claws (flush-mounted) 9070127



Uninstall existing Theben frame. Use screwdriver flat head.

Install claws for flush-mounting.





Screw left and right to thighten the claws. Use screwdriver PH1.

Use screwdriver PH1

